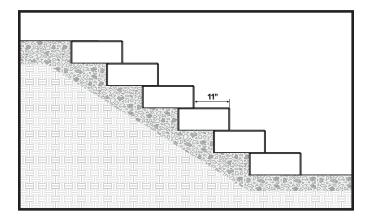
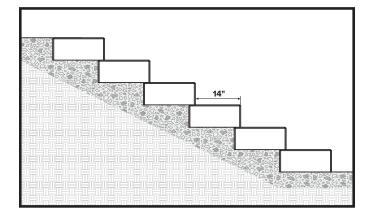


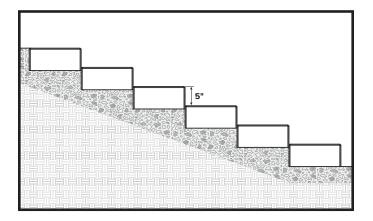
Murata[™] Step Block Installation

Murata[™] Step blocks are a great way to quickly and efficiently build a durable stairway. There are a couple of things to keep in mind when building steps to ensure that the end users are happy with the end result.

Most people find stairs with a rise and run that equals 18" the most walkable. With Murata[™] Step blocks, this equates to a 6.875" rise with an 11" run. While you could make the stairs steeper if your site dictates, this layout will result in a stairway that is easy for most people to ascend.







The maximum recommended run for Murata[™] Step blocks is 14″. This will result in a rise/run sum of 20.875″, which most people will still find walkable.

There is no structural problem with installing Murata[™] Step blocks behind each other. However, it will result in a rise/run sum that is outside of what is considered easily walkable.